

EPiC Series in Computing

EPiC Computing

Volume 59, 2019, Pages 1-17

Proceedings of Pragmatics of SAT 2015 and 2018

Evaluating CDCL Restart Schemes

Armin Biere and Andreas Fröhlich

Institute for Formal Models and Verification Johannes Kepler University, Linz, Austria^{*}

Abstract

Modern CDCL (conflict-driven clause learning) SAT solvers are used for many practical applications. One of the key ingredients of state-of-the-art CDCL solvers are efficient restart schemes. The main contribution of this work is an extensive empirical evaluation of various restart strategies. We show that optimal static restart intervals are not only correlated with the satisfiability status of a certain instance, but also with the more specific problem class of the given benchmark. We further compare uniform restart intervals with the performance of non-uniform restart schemes, such as Luby restarts. Finally, we revisit the dynamic restart strategy used in Glucose and propose a new variant thereof, which is based on the concept of exponential moving averages. The resulting implementation in Lingeling improves state-of-the-art performance in SAT solving.

1 Introduction

On application benchmarks, *conflict-driven clause learning* (CDCL) [22] solvers are considered to be the state-of-the-art in SAT solving and, e.g., the application track of SAT competitions [4, 5] is dominated by CDCL solvers.

Beside *learning* [23], the most important features of these solvers are dynamic decision heuristics, such as the *variable state independent decaying sum* (VSIDS) decision heuristic [24] or variants thereof [6], as well as efficient restart schemes [15, 6, 27, 2]. In this paper, we focus on the latter. For related work on evaluating CDCL variable scoring schemes, see [9, 20].

While earlier restart schemes either used larger intervals or focused on alternating between intervals of different length [15], the particular benefit of frequent restarts has dominated with the introduction of phase saving [26], and has further been improved by reusing (parts of) the trail [28]. Nevertheless, frequent restarts come at an additional cost and, thus, techniques for dynamic restarts often are particularly effective [6, 27, 2]. In Glucose, for example, restarts are performed whenever the importance of the latest learned clauses appears to be smaller than the average contribution [1, 2].

Further, it turned out that frequent restarts are particularly important for unsatisfiable instances, whereas restarting can actually even be harmful for satisfiable ones in many cases [2]. This can be improved by blocking restarts if the current search seems to be close to a solution, e.g., whenever a relatively large fraction of the variables is assigned [2]. Other options are

^{*}This work is partially supported by FWF, NFN Grant S11408-N23 (RiSE).

D. Le Berre and M. Järvisalo (eds.), POS-18 (EPiC Series in Computing, vol. 59), pp. 1-17

to use *agility* as a heuristic for delaying restarts [6], or perform *local restarts* [27], which are triggered if too many conflicts occurr along a branch. In general, the idea of dynamic restarts for DPLL [11] has already been proposed in [18].

In this paper, we analyze different restart schemes in more detail. We first evaluate restart schemes with fixed intervals on different classes of benchmarks. It is well-known that runtime distributions of satisfiable and unsatisfiable instances differ significantly [13]. While earlier work already discussed the general influence of restart intervals related to the satisfiability of an instance [2], the effect of restarts on particular classes of instances from the SAT competition [5] has not been analyzed before. We show that, even among satisfiable (SAT) and unsatisfiable (UNSAT) instances, there are classes of benchmarks (buckets) that profit from shorter and longer restart intervals, respectively. Furthermore, with new benchmarks and the steady development of SAT solvers, it is not clear whether evaluations, such as done in [15], still apply to current state-of-the-art solvers. For example, we show that solvers with fixed size restart intervals can actually perform equally well to those based on the Luby series [21]. A similar conjecture is given in [2], pointing out that the original role of restarts in DPLL based solvers as, e.g., discussed in [14], has changed with the introduction of clause learning.

We also revisit Glucose restarts and discuss their effect compared to static restart intervals. Whereas the original implementation of the Glucose restart scheme requires to keep track of certain values by using a queue, we propose a new variant that does not need additional data structures but, instead, uses the concept of *exponential moving averages*. An additional advantage of this technique is the fact that a stronger influence is naturally given to more recent activities. We show that, beside simpler implementation, this further increases the performance of our implementation in Lingeling [8].

The rest of the paper is structured as follows. In Section 2, we first introduce the experimental setup used throughout our paper. We then evaluate static restart strategies in Section 3, analyzing the correlation of optimal interval size with particular benchmark classes in Section 3.1, as well as strategies with non-uniform intervals in Section 3.2. Afterwards, in Section 4, we discuss dynamic restart strategies. We first describe the original Glucose restart scheme in Section 4.1 and then introduce a modified version by using the concept of exponential moving averages in Section 4.2. We also provide details on our implementation in Lingeling in Section 4.3. Finally, we conclude in Section 5.

2 Experimental Setup

The largest part of our work consists of a substantial empirical evaluation, giving various experimental results, distributed throughout the whole paper, and each used to motivate followup discussion. In this section, we therefore want to introduce the experimental setup used at different places throughout the remaining part of the paper.

All experiments were performed on our benchmark cluster, consisting of 30 nodes with Intel Q9550 Core 2 Quad CPUs running at 2.83GHz and 8 GB of main memory. Each job, e.g., pair of solver (configuration) and benchmark, had exclusive access to one node and CPU, respectively. The time limit was set to 1000 seconds, which is substantially smaller than the original competition time-out of 5000 seconds (competition hardware was further roughly 1.2 times faster). As memory limit, we used 7GB.

As solvers, we used variants of Lingeling that evolved from the SAT competition 2014 version ayv [8] (sc14ayv)¹ and Glucose version 4.0 (glu), with small modifications. In the

¹acronyms in sans serif font denote SAT solver versions and configurations

SAT competition 2014, sc14ayv solved the largest number of instances in the SAT+UNSAT application track. This success of Lingeling can be contributed to the rather long time limit of 5000 seconds as used in the competition. For shorter time limits, Glucose version 2.3 [1, 3] from 2013 and particularly its 2014 derivative SWDiA5BY A26 [25] show much better performance, despite lacking many effective preprocessing and inprocessing techniques [16].

Our post competition analysis, see also [9], showed that this effect can be contributed to two different aspects. On the one hand, the benchmark selection scheme used in the SAT competition 2014 (and already in 2013) had a strong influence on those results. Benchmarks were selected in such a way to level out performance of solvers. The goal of the organizers was to make the competition as interesting as possible, with the unfortunate effect, however, that unique solving capabilities, such as inprocessing [16], are deemphasized. On the other hand, our analysis showed that there is indeed an algorithmic feature implemented in all the Glucose variants taking part in the competition, which on these competition benchmarks is quite effective: the Glucose restart strategy [2]. Analyzing and understanding the latter is part of our motivation for this work. Details on the Glucose restart strategy will be given in Section 4.1.

To allow a clear comparison, we therefore implemented all techniques used in Glucose 2.3 and SWDiA5BY A26 which were not available in Lingeling, previously. Beside incorporating effective techniques from Glucose and SWDiA5BY, the base line version ba2 of Lingeling, as used in this evaluation, differs from the 2014 version sc14ayv mainly in small pre-processing techniques. Further, reusing the trail [28] and agility [6] are switched off in version ba2, since Glucose 2.3 does not use these features either, and since combining several different heuristics for blocking restarts would conflict with the goal of a clean evaluation of the particular effects.

These modifications allow to solve several unsatisfiable combinational hardware equivalence checking "miter" benchmarks [10], submitted 2013. Some of those are solved by our new ba2 version of Lingeling during the first preprocessing phase, without any search. Several others can now be solved because *agility* was sometimes harmful for those benchmarks. The latter effect, however, might again be partially contributed to the benchmark selection.

Another difference to sc14ayv is the initialization of variable phases. In version ba2, all phases are now initially set to false, as it is also done in Glucose 2.3. This alone allows to solve 13 satisfiable "argumentation" instances [29], submitted 2014, with name prefix "complete...". These 13 instances have a simple solution, with all variables set to false. In contrast, if this is not detected and a more sophisticated phase initialization heuristic like Jeroslow-Wang [17] is triggered before switching to phase saving [26], they become very hard.

For all experiments, we use the 300 instances of the SAT+UNSAT application track of the SAT competition 2014 [5]. With one of our goals being to analyze the correlation between certain benchmark set and the optimal restart strategy of a SAT solver, we split the whole instance set into *buckets*. We use the same partitioning as the one suggested by the competition organziers [5], which groups the 300 instances into the following 23 buckets, each containing between 1 and 30 instances (in parenthesis): 2d-strip-packing (4), argumentation (20), bio (11), crypto-aes (8), crypto-des (7), crypto-gos (9), crypto-md5 (21), crypto-sha (29), crypto-vpmc (4), diagnosis (28), fpga-routing (1), hardware-bmc (4), hardware-bmc-ibm (18), hardware-cec (30), hardware-manolios (6), hardware-velev (27), planning (19), scheduling (30), scheduling-pesp (3), software-bit-verif (9), software-bmc (6), symbolic-simulation (1), termination (5).

In the following sections, we describe additional specifics of the configurations used in our experiments on top of what has been explained in detail and further provide experimental results as well as conclusions at the corresponding places. All experimental data, including source code, is available at http://fmv.jku.at/evalrestart/evalrestart.7z (90MB).

r	002	004	008	016	032	064	128	256	512
tot	122	127	139	144	144	161	163	168	158
sat	40	41	49	56	56	73	76	83	79
uns	82	86	90	88	88	88	87	85	79

Table 1: static-r, number of solved instances on the full SAT competition 2014 benchmark set. The overall results (tot) are also split into SAT (sat) and UNSAT (uns).

3 Static Restarts

In this section, we consider static restarts, i.e., we perform a restart exactly after a certain number r of conflicts has occured since the last restart. In this context, we distinguish between r being given as a fixed constant and r being a function of the number of restarts that have already been performed. The first setting results in uniform restart intervals, the latter one can be realized, e.g., by implementing a geometric policy [12, 6], or based on the Luby series [21, 15].

3.1 Uniform Restart Intervals

We implemented a simple uniform restart strategy in Lingeling, resulting in the solver versions static-r, with $r = 2^k$ for $k \in \{1, \ldots, 9\}$. Obviously, solvers with small r perform frequent restarts and, therefore, many restarts in total, whereas solvers with large r perform less frequent restarts and, therefore, fewer restarts in total. Table 1 summarizes the results we obtained for all different r on the full benchmark set.

We can see that the version with r = 256 solves the largest number of instances in total. Even more, the number of solved instances is increasing steadily with growing r, up to r = 256. Therefore, larger r seem to perform better, in general. However, Table 1 also shows that the largest number of unsatisfiable instances is actually solved for r = 8, and that this number is decreasing for growing r. This general trend has been observed before. In particular, it has been conjectured that the optimal number of restarts is correlated with the satisfiability status of a given instance [13, 2].

Note that this is a very rough classification. For example, it is not clear whether the different versions actually solve the same set of "easier" problems or if there are instances, e.g., even

r	002	004	008	016	032	064	128	256	512
2d-strip-packing	0/2	$0/\underline{2}$	$0/\underline{2}$	$0/\underline{2}$	$0/\underline{2}$	1/2	1/2	1/2	$\underline{2/2}$
crypto-sha	0/0	0/0	0/0	0/0	1/0	7/0	11/0	13/0	10/0
hardware-cec	0/22	0/23	$0/\underline{24}$	0/22	0/22	0/23	0/22	0/21	0/21
hardware-manolios	0/4	0/5	0/5	0/5	$0/\underline{6}$	0/ <u>6</u>	$0/\underline{6}$	$0/\underline{6}$	$0/\underline{6}$
hardware-velev	5/9	6/10	<u>8</u> /11	<u>8</u> /12	<u>8</u> /12	$\underline{8/13}$	<u>8</u> /12	<u>8</u> /11	<u>8</u> /6
planning	6/3	6/5	7/4	7/4	8/4	9/3	9/4	11/4	10/4
scheduling	1/7	$0/\underline{7}$	$1/\underline{7}$	$4/\underline{7}$	6/7	$9/{7}$	9/7	11/7	12/7

Table 2: static-r, number of solved instances (sat/uns) on some of the individual buckets. The best SAT/UNSAT results are underlined, and the best overall result is given in bold. Note that planning is the only bucket where the best r for SAT differs from the best r for UNSAT.

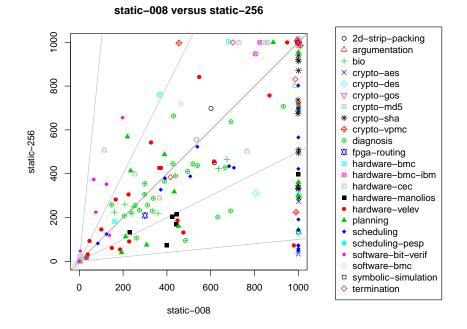


Figure 1: Comparing static-008 and static-256. Being worse in general, the version with r = 8 is particularly efficient for several bmc, hardware-cec, and software-bit-verif instances.

among the SAT and UNSAT instances, which actually require more frequent or less frequent restarts, respectively. Further, if different versions solved different instances, the observed effect could just be due to introducing non-determinism in the sense of r representing a random seed. Figure 1 and Figure 2 give more details on the effect of restart intervals by splitting the full set of instances into the buckets presented in the previous section. This allows us to see two different aspects. First, both plots immediately allow us to rule out the seed effect. For most buckets, the runtime between its instances is clearly correlated. Second, there is also a significant correlation between the performance of a solver version on certain buckets and its restart interval size r.

For example, Figure 1 shows that the instances only solved by static-008 and not by static-256 (or those, where the latter is significantly slower) are mainly bmc, hardware-cec, and softwarebit-verif instances. In contrast, scheduling and crypto-sha benchmarks clearly require a larger r. Similarly, Figure 2 depicts a clear advantage for static-064 on instances from the hardwarevelev bucket. Those seem to require a moderately large r (not as small as 8 but not as large as 512). Most of the scheduling benchmarks are still solved faster with larger r, but the difference in performance is much smaller now. In contrast, crypto-sha instances apear to punish smaller r much stronger while being solved by static-512.

Table 2 shows the exact number of solved instances for some buckets in combination with each static restart interval size. For satisfiable instances, the effect seems to be rather independent from the particular bucket. The number of solved SAT instances usually increases with growing r for each bucket up to a certain point. The variation between the different buckets is when exactly this point is reached. For example, the satisfiable instances from the

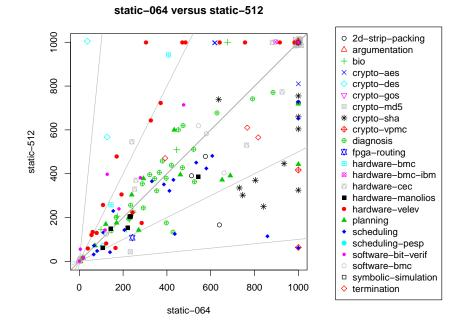


Figure 2: Comparing static-064 and static-512. With similar overall results (see Table 1), using a moderate r is significantly better for hardware-velev instances, whereas crypto-sha and scheduling require a larger r.

hardware-velev bucket do not profit anymore from restart intervals already with r > 8. In most cases, e.g., as for crypto-sha, the maximum number of solved instances is reached for r = 256, and possibly even decreases afterwards. In contrast, e.g., for scheduling, the number of solved SAT instances increases further with r = 512. The numbers for unsatisfiable instances are less determined. For example, hardware-cec shows the expected behaviour, i.e., versions with smaller restart intervals perform better (with r = 8 being the optimum). However, for hardware-manolios, the trend is reversed, making it profit from $r \ge 32$. In a similar way, more UNSAT instances from the hardware-velev bucket are solved with growing r, up to r = 64 (and performance decreasing afterwards). Actually, for the hardware-velev bucket, using a larger restart interval is more important for the unsatisfiable instances than for the satisfiable ones. Note that the hardware-velev bucket takes another special role in our benchmark set, in the sense that it favours moderate values of r, while most of the other buckets usually profit most from either low or high values.

This different behaviour of satisfiable and unsatisfiable instances also gives an explanation for the overall gain in the number of solved instances with growing r. While the number of solved SAT instances increases, the number of solved UNSAT instances only decreases for some buckets but also increases for others. This divergence, however, might allow to solve even more instances if the behaviour for a specific benchmark class can be predicted by some heuristic. This can be leveraged by parallel SAT solvers, such as Plingeling [8], or by portfolio approaches.

luby-b	01	02	04	08	16	32	io-b	001	002	004	008	032	128
tot	156	168	161	163	160	159		161	161	158	153	154	150
sat	72	80	74	77	74	74		80	81	77	74	76	76
uns	84	88	87	86	86	85		81	80	81	79	78	74
avg-r	9	17	31	58	108	203		443	509	601	732	1084	1740

Table 3: luby-b and io-b, number of solved instances on the full SAT competition 2014 benchmark set. Additionally, the average restart interval size (over all instances) is given.

3.2 Non-Uniform Restart Intervals

Non-uniform restart schemes are motivated by two different aspects. First, the optimal size of restart intervals for a given instance is usually not known in advance. Second, a solver might profit from frequent restarts by learning good clauses (e.g., respresenting equivalences, as in the case of "miter" benchmarks) but might still require larger intervals for finding actual solutions.

A simple version of non-uniform restart intervals can be realized by using a geometric function. In the most straightforward approach, the size of each different restart interval is just gradually increased. This kind of restart scheme, e.g., has already been used in earlier versions of Minisat [12]. Given the *i*th restart interval, the Minisat scheme defined its length to be 1.5^i . It is easy to see that this function grows very fast and the search is dominated by the largest restart interval, which can contain up to 50% of the total number of conflicts. This leads to very few restarts (logarithmic in the number of conflicts) and, in most cases, this does not represent the desired behaviour. A much better restart scheme is based on the Luby series [21] and was first proposed in [15]. The Luby series is given by $1, 1, 2, 1, 1, 2, 4, 1, 1, 2, 1, 1, 2, 4, 8, \ldots$, and the *i*th element of the series ($i \in \mathbb{N}$) is formally defined as follows:

$$luby(i) := \begin{cases} 2^{k-1} & \text{if } i = 2^k - 1\\ luby(i - 2^{k-1} + 1) & \text{if } 2^{k-1} \le i < 2^k - 1 \end{cases}, \text{ for some } k \in \mathbb{N}.$$

Note that later versions of Minisat, starting from 2.0, also used a Luby restart policy. Due to the large number of short intervals, the Luby series only grows linearly in the number of restarts, i.e., much slower than the original Minisat scheme. Another interesting property of the Luby series is given by the fact that, assuming we group together all intervals of a specific size r, the sum over all conflicts in each group will be equal (assuming the total number of restarts is $2^k - 1$ for some $k \in \mathbb{N}$).

For further adjustment, the size of all intervals can be scaled by a certain factor b, which is considered to be the base interval size. We implemented this strategy in the ba2 version of Lingeling, yielding the set of solvers luby-b. Table 3 shows the results for several base interval sizes on the full benchmark set. Additionally, the average number of conflicts per restart (over all instances), i.e., the average restart interval length, is given. Interestingly, the best results are obtained for b = 2. This corresponds to an average restart interval length of $r \approx 16$, which performed significantly worse for the uniform restart interval version. This emphasizes the larger role of the restart interval size distribution compared to the one of its average length. Also note that the size of the largest interval for the Luby strategy is independent from the base interval b, but only depends on the total number of conflicts that occur during the search. This maximum interval can be relatively large and, e.g., was often larger than 2^{16} in our experiments.

In Figure 3, we compare the best Luby version, luby-02 with the best uniform version, static-

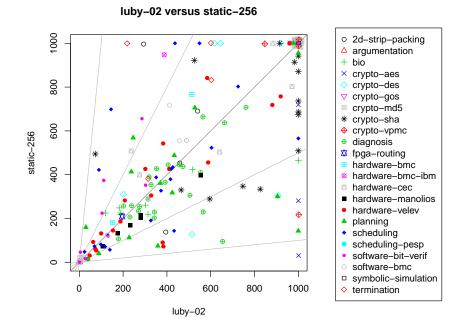


Figure 3: Comparing luby-02 and static-256. The performance on individual instances differs significantly. The Luby version, in general, performs better for a broader range of buckets, whereas the uniform version is particularly strong on the crypto-sha bucket.

256. While showing a similar overall performance (see Table 1 and Table 3), the performance on individual instances differs significantly. As already pointed out, a fixed interval size of r = 256 seems to be particularly beneficial for crypto-sha instances. In contrast, the strongly varying interval size of the Luby strategy allows to improve on a broader range of buckets.

Another well-known geometric variant is the so-called inner/outer strategy [6]. In this scheme, the size of the current restart interval ("inner") is multiplied by a factor a after each restart until a certain bound ("outer") is reached. In the latter case, the inner value is reset to a base interval size b and the outer value is multiplied by a. Initially, inner and outer values are set to b. Using a = 1.1, which is the common value of a, we implemented this strategy in our Lingeling versions io-b. With a = 1.1, the size of the restart intervals for the inner/outer scheme at first grows slower than those for the Luby strategy, but then starts to take over at a certain point due to its exponential nature (if runs are sufficiently long). In contrast to the Luby strategy, the total number of conflicts is not distributed evenly between different interval sizes in the inner/outer scheme. Table 3 also shows that, on average, restart intervals tend to be relatively large, even for small b. This also explains why the inner/outer versions solved significantly fewer unsatisfiable instances in our experiments (see Table 3).

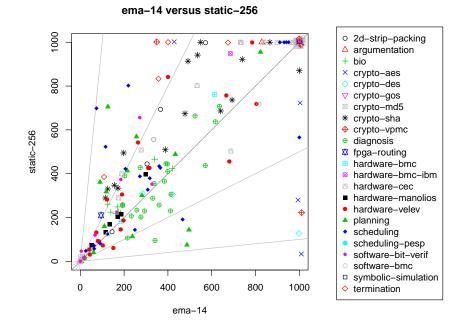


Figure 4: Comparing ema-14 and static-256. The version with dynamic restarts (previously not part of Lingeling), based on exponential moving averages, is significantly better.

4 Dynamic Restarts

In the past, most CDCL solvers mainly used static restart schemes, most commonly with non-uniform restart intervals. However, over the last years, certain approaches for dynamic scheduling of restarts have started to play a larger role. For example, PicoSAT [7] first introduced the concept of *agility* to prohibit restarts under certain restrictions [6] in combination with the inner/outer scheme. Similarly, the latest competition version of Lingeling, sc14ayv, uses a Luby scheme with base interval size 5, and also uses agility to potentially delay restarts. A further dynamic scheme was introduced by Glucose [2], in the following referenced as *Glucose restarts*. With the better performance of the Glucose restart strategy, agility based approaches are not the focus of this paper. As already pointed out in Section 2, agility is switched off in all our experiments. We also leave comparison with local restarts [27] to future work.

4.1 Glucose Restarts

In Glucose, restarts are based on the literal block distance (LBD) of learned clauses, which is the number of different decision levels in the learned clause [2]. It compares a current "short term average" LBD of learned clauses with a "long term average". If the short term average is substantially larger than the long term average (say 25%), a restart is triggered, unless a restart happened very recently (less than 50 conflicts earlier). We will make the notion of "average" more precise in the following.

It has been shown that the contribution of a clause is strongly correlated with its LBD [1].

In general, clauses with a small LBD are more important in solving a SAT formula. Due to this, a search in Glucose continues (i.e., no restart takes place) as long as the set of recently learned clauses seems to be "good" according to this measure. Whenever the LBD of recently learned clauses becomes too large, the current search is considered to be less beneficial and, therefore, a restart is performed [2]. We refer to this as *forcing* a restart.

This dynamic restart strategy already was part of Glucose 1.0. Since this earlier version turned out to be particularly effective for unsatisfiable instances, a further refinement was added in Glucose 2.1. This refinement aimed to improve performance on satisfiable instances [2] as follows. As satisfiable instances sometimes require larger restart intervals, Glucose 2.1 allowed *blocking* of restarts. A restart is blocked whenever the solver might be close to finding a satisfying assignment. The concrete policy for blocking restarts is similar to the one for forcing restarts. In particular, the current number of assigned variables is compared with an average of the number of assigned variables over the last 5000 conflicts [2]. This refined version is still part of the most current version of Glucose. As seen from the results of the SAT competition 2014, this dynamic restart strategy turned out to be very effective.

To implement the forcing part of Glucose restarts, two values are needed: The overall average LBD (corresponding to the long term average) and the average LBD over a set of recently learned clauses. Tracking the first one is easy, while calculating the latter one requires a queue of length 50, with 50 being the number of recent clauses to be considered. For blocking restarts, an additional queue of length 5000 is needed [2].

4.2 (Exponential) Moving Averages

We now want to formalize Glucose restarts by introducing the concept of *moving averages*. In statistics, a moving average is the principle of evaluating a certain window of recent data points related to time series data. It is, e.g., often used in technical analysis of financial data in connection with stock prices. The unweighted mean of the previous w data points is often called a *simple moving average* (SMA).

Let n be the index of the current conflict (starting at 1), w be a window size (e.g., the size of the queue in Glucose), and let t_i donate the LBD of the conflict clause learned in the *i*th conflict. The SMA is then defined by

$$SMA(n,w) := \frac{1}{w} \cdot (t_n + t_{n-1} + \dots + t_{n-w+1}), \text{ with } n \ge w \ge 1.$$

For n < w, the value is usually approximated by using all available data points, i.e., by setting SMA(n, w) := SMA(n, n). Similarly, the average over all previous values, is often referred to as the *cumulative moving average* (CMA). We define CMA(n) := SMA(n, n).

The concept of forcing restarts in Glucose, therefore, can be formalized by checking whether $SMA(n,w) > c \cdot CMA(n)$, for a specific constant $c > 1^{-2}$. Saving all data points is usually not possible, and maintaining their sum as in Glucose might overflow. An alternative is to compute a CMA iteratively. This can be done in a numerically robust way, by using the equation

$$CMA(n) = CMA(n-1) + \frac{t_n - CMA(n-1)}{n}$$

as, e.g., proposed by Donald Knuth [19, p.216, Eq.(15)]. This cannot be done for an SMA, in general. While it is possible to use the equation

$$SMA(n,w) = SMA(n-1,w) + \frac{t_n}{w} - \frac{t_{n-w}}{w},$$
 (1)

 $^{^{2}}c = 1/K$ in [2], with K = 0.8, and thus c = 1.25 in their final implementation (and w = 50).

this requires to explicitly save the last w data points (e.g. in a queue, as done in Glucose) in order to evaluate t_{n-w} . This is often considered to be a drawback of an SMA.

A typical effect that occurs when using an SMA is the fact that data points can have a strong impact on the current SMA value at the time they drop out of the window. This can easily be seen when considering Equation (1). However, this effect is often not desired. First, it is difficult to argue why a data point should have "full" influence for exactly w steps, and then no influence at all. Second, a stronger focus on more recent data points is preferred in many applications. This is often solved by by using an *exponential moving average* (EMA)³. The update rule for an EMA is defined by

$$EMA(n,\alpha) := \alpha \cdot t_n + (1-\alpha) \cdot EMA(n-1,\alpha), \text{ with } 0 < \alpha < 1.$$
⁽²⁾

The value of α implicitly defines the weight that is given to each data point in the time series and is also called the *smoothing parameter*. The influence of α can easily be seen by iteratively expanding the previous formula. In theory, this defines a geometric series, yielding

$$EMA(n,\alpha) = \alpha \cdot \sum_{i=0}^{\infty} (1-\alpha)^i \cdot t_{n-i}.$$
(3)

From Equation (3), it can directly be seen that the influence of earlier data points decreases exponentially. Note that only a finite history is available in practice. Equation (2), therefore, requires n > N for a specific N. For $n \le N$, a boundary condition has to be defined. A simple version can be realized by setting N = 1 and $EMA(1, \alpha) := t_1$. The expansion in Equation (3) then reduces to the finite sum $\alpha \cdot \sum_{i=0}^{n-2} (1-\alpha)^i \cdot t_{n-i} + (1-\alpha)^{n-1} \cdot t_1$. However, this causes a strong bias between the influence of t_1 and the remaining data points. In practice, more sophisticated initializations are usually used. Details on our implementation are given in Section 4.3.

In contrast to an SMA, an EMA does not require to remember previous data points, i.e., it does not require a queue implementation. Furthermore, an EMA does not exhibit the beforementioned behaviour of older data points changing the average value when leaving the window, because the influence of older data points is gradually smoothed in an exponential way. At the same time, this implicitely causes *all* previous data points to contribute to the current EMA, since $(1 - \alpha)^i > 0$, for all *i* with $0 \le i < n$. The overall contribution of older data points, however, obviously depends on the exact value of α . Usually, a setting of $\alpha = \frac{2}{w+1}$ is used to realize an EMA that is comparable to an SMA with window size *w*. This value for α is derived from setting the average age of the data points from both kind of averages to the same value.

Note that the concepts of moving average also relate to variable scoring schemes. For example, the normalized VSIDS (NVSIDS) [12, 24, 6, 20] heuristic corresponds to an EMA. Similarly, the INC heuristic, discussed in [9], realizes a CMA. Experimental results showed that, in the context of variable scoring, variants of VSIDS/EMA outperform INC/CMA dramatically [9].

4.3 Implementation

We implemented an EMA version of Glucose restarts in Glucose version 4.0 (ss) in two steps. Considering a window size w = 50, as the one for the short term average for forcing restarts in Glucose, this yields an EMA with $\alpha = \frac{2}{51} \approx 2^{-5}$. We use the latter because it does not necessarily require a floating point representation. In our first modification, es, the original SMA, using a queue of LBDs, is replaced by an EMA with $\alpha = 2^{-5}$. Note, in order to stay close to the original implementation, we still use a counter to enforce a lower limit of 50 conflicts between restarts (instead of $32 = 2^5$). The second modification, ee, also replaces the SMA for

 $^{^{3}}$ explicitly weighted moving averages exist as well, but are not focus of this paper.

solver	Gl	ucose	4.0	Lingeling ba2									
restarts	\mathbf{SS}	es	ee	avg	e8	e10	e12	e14	e16	e18	e20		
tot	163	163	165	178	167	170	180	181	180	177	171		
sat	72	73	76	83	80	78	86	86	86	82	77		
uns	91	90	89	95	87	92	94	95	94	95	94		
avg-r	192	166	167	145	230	204	195	186	172	147	108		

Table 4: Number of solved instances on the full SAT competition 2014 benchmark set. Glucose columns *ss*, *es*, and *ee* correspond to the original Glucose version (**ss**) and our two-step extension by adding EMAs for only forcing restarts (**es**), or for forcing and blocking restarts (**ee**). Column *avg* is the Lingeling version **average** of Glucose version **ee**, and columns *eX* correspond to Lingeling versions **ema-***X*, additionally using a slow EMA with $\alpha_s = 2^{-X}$, instead of a CMA, for the long time average. Lingeling with dynamic restarts improves the state-of-the-art.

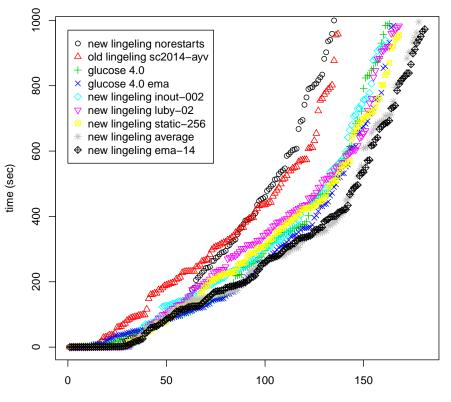
blocking restarts. This SMA with a window size of w = 5000 is replaced by an EMA with $\alpha = 2^{-12}$. The resulting version does not require a queue anymore, but performs equally well. Actually, **ee** even solves 2 more instances than **ss** (see Table 4).

We also implemented the EMA variant of Glucose restarts (ee) in Lingeling, version average. In contrast to our Glucose modification, which continues to use floating points, the implementation in Lingeling was done with fixed point arithmetic. This version of Lingeling solves 178 instances, and significantly outperforms all static ones discussed before. A further extension is introduced in Lingeling versions ema-X. For these versions, the overall average of all LBDs is replaced by an EMA (with α depending on X) as well. Results for different X are given in Table 4. Version ema-14 turns out to be the best performing one, solving a total of 181 instances. All reimplementations of the original Glucose restart scheme in Lingeling, using an EMA instead of an SMA, improve state-of-the-art in SAT solving. Using a further EMA with $2^{-18} \leq \alpha \leq 2^{-12}$ instead of a CMA seems to work equally well, while lower or higher value for α decrease performance. Beside simpler implementation (no queue), using an EMA avoids the risk of producing an overflow. Note that we only optimized the α value for the slow EMA replacing the original CMA, but simply adopted the other α values from Glucose by converting the corresponding SMA window sizes. Further tuning those values might actually produce even better results.

A scatter plot, comparing ema-14 to the best uniform version static-256, is given in Figure 4. It is easy to see that ema-14 outperforms static-256 significantly. Beside solving several more instances from the hardware-cec bucket (UNSAT), as well as some crypto-sha (SAT) and scheduling benchmarks (SAT+UNSAT), the performance increases on almost all instances, when using this dynamic restart strategy with Lingeling. Only few benchmarks perform worse or cannot be solved anymore, compared to the static version.

Note that a virtual best solver of all uniform versions static-r would only solve a total of 191 instances. For practical considerations, a more interesting version of a virtual best solver might be obtained as follows. For each different bucket, pick the version static-r that performs best on the specific bucket. This probably comes close to the performance a portfolio solver, consisting of all static-r, would achieve in practice. In our experiments, this kind of virtual best solver would have solved 180 instances. This further emphasizes the effectiveness of the dynamic restart strategy in finding optimal restart intervals. To give an overall impression, Figure 5 contains a cactus plot for a selected subset of the discussed solvers.

In the following, we give more details on the concrete EMA implementation that we used in



solved SAT competition 2014 application instances (ordered by solving time)

Figure 5: Cactus plot for a selected subset of solvers.

Lingeling. To be independent from a specific floating point representation, EMA calculation in Lingeling is based on fixed point operations. In our actual implementation of forcing restarts in ema-X, we compute two EMAs, a slow (low frequency) EMA s and fast (high frequency) EMA f, both over the actual glucose level g (the LBD). The slow EMA will fluctuate less (with lower frequency), since it is smoothing more, while the fast EMA will fluctuate more (with higher frequency), since it is smoothing less. Recent glucose levels are less important for the slow version and more important for the fast one.

As already mentioned, we use $\alpha_f = 2^{-5}$ for the short term EMA f, replacing the SMA for forcing restarts. For Lingeling versions ema-X, we further rely on a slow EMA s for representing the long term average, instead of using an overall average (i.e., a CMA). In particular, we choose $\alpha_s = 2^{-X}$, which corresponds to a window size of $2^{X+1} - 1$. The EMA implementation for blocking restarts uses $\alpha' = 2^{-12}$. Note that this part only requires a single EMA, because the average value is compared with the current number of assigned variables. The constants for the margin ratios for forcing and blocking restarts are set to c = 1.15 and c' = 1.4, respectively. The 64 bit fixed point calculation of the two EMA values for forcing restarts looks as follows:

$$F_{i+1} = 2^{27}g_i + (1 - 2^{-5})F_i$$
 $S_{i+1} = 2^{32-X}g_i + (1 - 2^{-X})S_i$

This is following Donald Knuth's implementation of our agility based restart strategy using fix point arithmetic, e.g., with $f = 2^{-32}F$ and $s = 2^{-32}S$:

$$f_{i+1} = 2^{-5}g_i + (1 - 2^{-5})f_i$$
 $s_{i+1} = 2^{-X}g_i + (1 - 2^{-X})s_i,$

If we abstract from the actual values, we have

$$f_{i+1} = \alpha_f g_i + (1 - \alpha_f) f_i$$
 $s_{i+1} = \alpha_s g_i + (1 - \alpha_s) s_i$

with $\alpha_f = 2^{-5}$ and $\alpha_s = 2^{-X}$ being the fast exponential smoothing factor and the slow one, respectively. The basic idea is now, after at least a certain number of conflicts has passed (we use 50, as in the Glucose 2.3 implementation [3, 2]), to restart if $f > 1.15 \cdot s$ or, equivalently, if $F > 1.15 \cdot S$. The same kind of implementation is used for blocking restarts, with the corresponding values of $\alpha' = 2^{-12}$ and c' = 1.4, but comparing a single EMA to the current number of assigned variables.

As discussed above, initialization is non-trivial for an EMA. W.l.o.g., let us again consider the case of forcing restarts. To smooth the bias that is introduced by initializing the EMA value with the first glucose level g_1 , we use a larger value for α in the beginning and only gradually reduce it. In particular, for calculating the (i + 1)th EMA, we use $\alpha^{(i)} := 2^{-i}$, until $\alpha^{(i)} \leq \alpha$. This removes part of the bias from the first glucose level and distributes it in a smoother way. This kind of initialization is used for all EMAs in our implementation.

5 Conclusion

In this paper, we provided an extensive empirical evaluation of different restart strategies in the context of modern CDCL solvers. We first looked at static restart schemes. Our results show that, for uniform restart policies, the optimal interval size not only depends on the satisfiability status of a given instance, but also on the specific problem class. In particular, our solver version static-256 was the best performing one, regarding intervals with fixed size.

Comparing those results with non-uniform restart schemes, it turned out that previously most successful strategies, such as Luby restarts, did not give an additional benefit in combination with the current state-of-the-art solver Lingeling on recent competition benchmarks. Our best non-uniform version, luby-02, solved exactly as many instances as the best uniform one. Interestingly, the equally well-known inner/outer scheme actually performed worse. This emphasizes the need for occasional re-evaluation of well-known techniques in consideration of the steady changes made in modern CDCL solvers due to the ongoing development.

In a second part, we revisited the Glucose restart scheme, being the currently most successful dynamic strategy. Since solvers that used Glucose restarts were able to solve a substantial number of instances in the SAT competition 2014 that Lingeling version sc14ayv was not able to solve, we implemented a similar strategy in our new version average. Our experimental results show, that this version of Lingeling significantly outperforms all versions with static restart schemes, as well as the SAT competition version of Glucose.

We also gave a formalization of the Glucose restart strategy in the context of moving averages, widely used in statistics. We argued that the original implementation of Glucose restarts is actually a combination of simple moving averages with cumulative moving averages. We then proposed to use exponential moving averages, because of several desirable properties. In particular, exponential moving averages do not require the implementation of a queue and, more important, gradually smooth the influence of earlier values.

The concerete implementation of the proposed exponential moving average version of Glucose restarts into Lingeling uses fixed point representation, which we described in detail. We further presented a possible technique for smoother initialization. Our evaluation shows that the resulting Lingeling versions improve state-of-the-art. For future work, further improvements of the current implementation, e.g., more sophisticated initialization techniques might be of interest. We also experimented with related concepts from statistical analysis, such as DEMAs (double exponential moving averages) and the MACD (moving average convergence/divergence) indicator but, so far, were not able to achieve further improvements by doing so. Continuing research into this direction could also be part of future work. Aside from this, exhaustive evaluations on a broader range of benchmarks will increase robustness of solvers and prevent overtuning. Similarly, considering larger timeouts will be of interest. Preliminary experiments using older competition instances and a timeout of 5000 seconds seem to confirm the previous results also in a more general setting.

References

- Gilles Audemard and Laurent Simon. Predicting learnt clauses quality in modern SAT solvers. In Craig Boutilier, editor, IJCAI 2009, Proceedings of the 21st International Joint Conference on Artificial Intelligence, Pasadena, California, USA, July 11-17, 2009, pages 399–404, 2009.
- [2] Gilles Audemard and Laurent Simon. Refining restarts strategies for SAT and UNSAT. In Michela Milano, editor, Principles and Practice of Constraint Programming - 18th International Conference, CP 2012, Québec City, QC, Canada, October 8-12, 2012. Proceedings, volume 7514 of Lecture Notes in Computer Science, pages 118–126. Springer, 2012.
- [3] Gilles Audemard and Laurent Simon. Glucose 2.3 in the SAT 2013 Competition. In Balint et al.
 [4], pages 42–43.
- [4] Adrian Balint, Anton Belov, Marijn J. H. Heule, and Matti Järvisalo, editors. Proceedings of SAT Competition 2013, volume B-2013-1 of Department of Computer Science Series of Publications B. University of Helsinki, 2013.
- [5] Anton Belov, Marijn J. H. Heule, and Matti Järvisalo, editors. Proceedings of SAT Competition 2014, volume B-2014-2 of Department of Computer Science Series of Publications B. University of Helsinki, 2014.
- [6] Armin Biere. Adaptive restart strategies for conflict driven SAT solvers. In Hans Kleine Büning and Xishun Zhao, editors, Theory and Applications of Satisfiability Testing - SAT 2008, 11th International Conference, SAT 2008, Guangzhou, China, 2008. Proceedings, volume 4996 of Lecture Notes in Computer Science, pages 28–33. Springer, 2008.
- [7] Armin Biere. PicoSAT essentials. JSAT, 4(2-4):75–97, 2008.
- [8] Armin Biere. Yet another local search solver and Lingeling and friends entering the SAT Competition 2014. In Belov et al. [5], pages 39–40.
- [9] Armin Biere and Andreas Fröhlich. Evaluating CDCL variable scoring schemes. In Marijn Heule and Sean Weaver, editors, Theory and Applications of Satisfiability Testing - SAT 2015 - 18th International Conference, Austin, TX, USA, September 24-27, 2015, Proceedings, volume 9340 of Lecture Notes in Computer Science, pages 405–422. Springer, 2015.
- [10] Armin Biere, Marijn J. H. Heule, Matti Järvisalo, and Norbert Manthey. Equivalence checking of HWMCC 2012 circuits. In Balint et al. [4], page 104.
- [11] Martin Davis, George Logemann, and Donald W. Loveland. A machine program for theoremproving. Commun. ACM, 5(7):394–397, 1962.

- [12] Niklas Eén and Niklas Sörensson. An extensible SAT-solver. In Enrico Giunchiglia and Armando Tacchella, editors, Theory and Applications of Satisfiability Testing, 6th International Conference, SAT 2003. Santa Margherita Ligure, Italy, May 5-8, 2003 Selected Revised Papers, volume 2919 of Lecture Notes in Computer Science, pages 502–518. Springer, 2004.
- [13] Daniel Frost, Irina Rish, and Lluís Vila. Summarizing CSP hardness with continuous probability distributions. In Benjamin Kuipers and Bonnie L. Webber, editors, Proceedings of the Fourteenth National Conference on Artificial Intelligence and Ninth Innovative Applications of Artificial Intelligence Conference, AAAI 97, IAAI 97, July 27-31, 1997, Providence, Rhode Island., pages 327–333. AAAI Press / The MIT Press, 1997.
- [14] Carla P. Gomes, Bart Selman, Nuno Crato, and Henry A. Kautz. Heavy-tailed phenomena in satisfiability and constraint satisfaction problems. J. Autom. Reasoning, 24(1/2):67–100, 2000.
- [15] Jinbo Huang. The effect of restarts on the efficiency of clause learning. In Manuela M. Veloso, editor, IJCAI 2007, Proceedings of the 20th International Joint Conference on Artificial Intelligence, Hyderabad, India, January 6-12, 2007, pages 2318–2323, 2007.
- [16] Matti Järvisalo, Marijn J. H. Heule, and Armin Biere. Inprocessing rules. In Bernhard Gramlich, Dale Miller, and Uli Sattler, editors, Automated Reasoning - 6th International Joint Conference, IJCAR 2012, Manchester, UK, June 26-29, 2012. Proceedings, volume 7364 of Lecture Notes in Computer Science, pages 355–370. Springer, 2012.
- [17] Robert G. Jeroslow and Jinchang Wang. Solving propositional satisfiability problems. Annals of Mathematics and Artificial Intelligence, 1(1-4):167–187, 1990.
- [18] Henry A. Kautz, Eric Horvitz, Yongshao Ruan, Carla P. Gomes, and Bart Selman. Dynamic restart policies. In Rina Dechter and Richard S. Sutton, editors, Proceedings of the Eighteenth National Conference on Artificial Intelligence and Fourteenth Conference on Innovative Applications of Artificial Intelligence, July 28 - August 1, 2002, Edmonton, Alberta, Canada., pages 674–681. AAAI Press / The MIT Press, 2002.
- [19] Donald E. Knuth. The Art of Computer Programming, Volume II: Seminumerical Algorithms, 2nd Edition. Addison-Wesley, 1981.
- [20] Jia Hui Liang, Vijay Ganesh, Ed Zulkoski, Atulan Zaman, and Krzysztof Czarnecki. Understanding VSIDS branching heuristics in conflict-driven clause-learning SAT solvers. In Nir Piterman, editor, Hardware and Software: Verification and Testing - 11th International Haifa Verification Conference, HVC 2015, Haifa, Israel, November 17-19, 2015, Proceedings, volume 9434 of Lecture Notes in Computer Science, pages 225–241. Springer, 2015.
- [21] Michael Luby, Alistair Sinclair, and David Zuckerman. Optimal speedup of las vegas algorithms. In *ISTCS*, pages 128–133, 1993.
- [22] João P. Marques-Silva, Inês Lynce, and Sharad Malik. Conflict-driven clause learning SAT solvers. In Armin Biere, Marijn J. H. Heule, Hans van Maaren, and Toby Walsh, editors, *Handbook of Satisfiability*, volume 185 of *Frontiers in Artificial Intelligence and Applications*, pages 131–153. IOS Press, 2009.
- [23] João P. Marques-Silva and Karem A. Sakallah. GRASP: A search algorithm for propositional satisfiability. *IEEE Trans. Computers*, 48(5):506–521, 1999.
- [24] Matthew W. Moskewicz, Conor F. Madigan, Ying Zhao, Lintao Zhang, and Sharad Malik. Chaff: Engineering an efficient SAT solver. In Proceedings of the 38th Design Automation Conference, DAC 2001, Las Vegas, NV, USA, June 18-22, 2001, pages 530–535. ACM, 2001.
- [25] Chanseok Oh. MiniSat HACK 999ED, MiniSat HACK 1430ED and SWDiA5BY. In Belov et al. [5], pages 46–47.
- [26] Knot Pipatsrisawat and Adnan Darwiche. A lightweight component caching scheme for satisfiability solvers. In João Marques-Silva and Karem A. Sakallah, editors, *Theory and Applications* of Satisfiability Testing - SAT 2007, 10th Intl. Conference, Lisbon, Portugal, May 28-31, 2007, Proceedings, volume 4501 of Lecture Notes in Computer Science, pages 294–299. Springer, 2007.
- [27] Vadim Ryvchin and Ofer Strichman. Local restarts. In Hans Kleine Büning and Xishun Zhao,

editors, Theory and Applications of Satisfiability Testing - SAT 2008, 11th International Conference, SAT 2008, Guangzhou, China, May 12-15, 2008. Proceedings, volume 4996 of Lecture Notes in Computer Science, pages 271–276. Springer, 2008.

- [28] Peter van der Tak, Antonio Ramos, and Marijn J. H. Heule. Reusing the assignment trail in CDCL solvers. JSAT, 7(4):133–138, 2011.
- [29] Johannes Peter Wallner. Benchmark for complete and stable semantics for argumentation frameworks. In Belov et al. [5], pages 84–85.